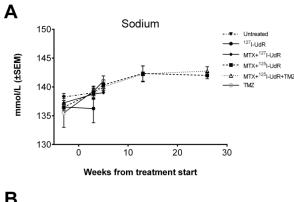
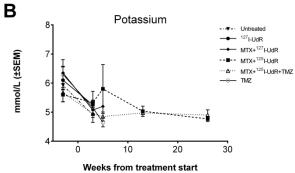
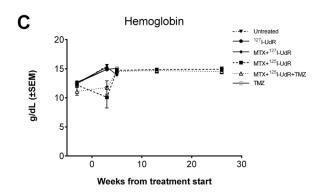


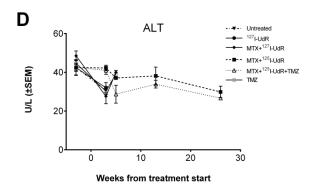
Supplementary Figure S1

Anti-migratory effects of T87 spheroids exposed to either 127 I-UdR or 125 I-UdR compared to untreated control. Scale bar: $100 \ \mu m$.









Supplementary Figure S2

Evaluation of adverse effects by blood samples before and after treatment. (A) Whole blood sodium, (B) potassium, (C) hemoglobin, and (D) ALT levels.